Shelby Williams®

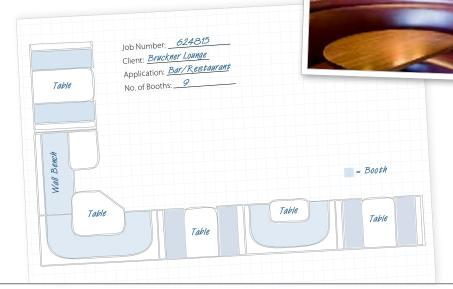






KNOW YOUR SPACE, KNOW YOUR APPLICATION

- ✓ Restaurants
- Lobbies
- ✓ Community Centers
- ✓ Libraries
- ✓ Student Lounges
- ✓ Waiting Rooms
- ✓ Hospitals
- ✓ Public Spaces



Booths can be designed and configured to fit each unique space.

DESIGN YOUR BOOTH

What dimensions suit your needs? Design your booth specifying back height, seat height, booth shapes and configurations.



Let us help you determine

wipeout channels available.

the right type of seat for your application. Optional



OUTSIDE BACK

Many options available; upholstery, laminate, veneer

INSIDE BACK Design your inside back, options are limitless.





Plain Roll

+ TECHNOLOGY

Power consoles and outlets can be added to many styles.





BASE VS LEGS

Whether traditional or contemporary, design vour booth with a box base, wood or metal legs.



Box Base

Wood



Wood

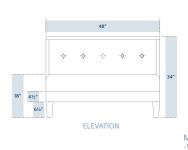


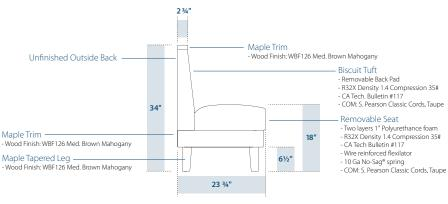




PLACE ORDER & CONFIRM THE DETAILS

- Provide your floor plan.
- ✓ Place your order.
- ✓ We can help with field dimensions.
- Approve our final shop drawings.





SECTION VIEW